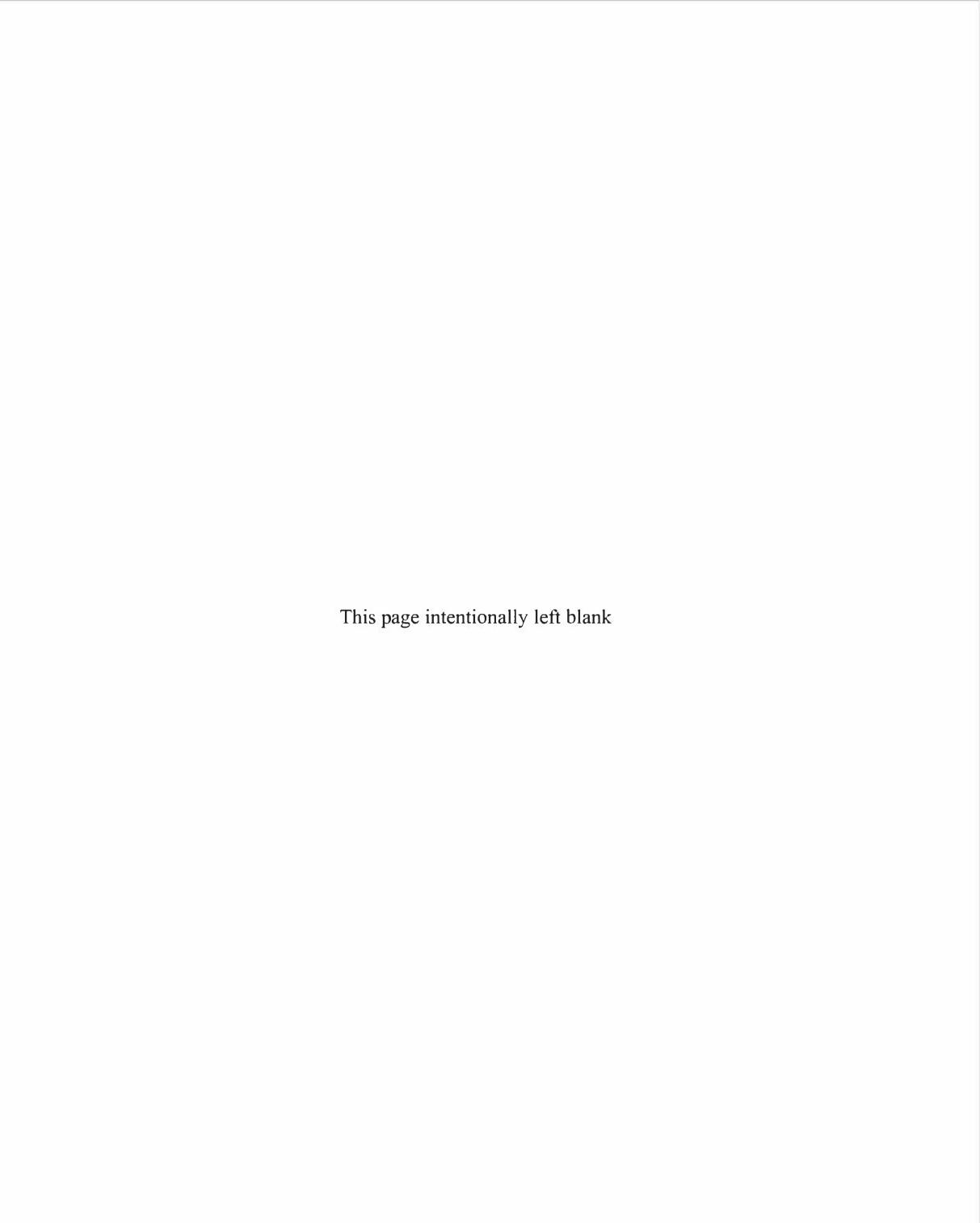


EDUCATIONAL RESEARCH



EDUCATIONAL RESEARCH

Competencies for Analysis and Applications

TWELFTH EDITION

Geoffrey E. Mills

Southern Oregon University

L. R. Gay

Late of Florida International University



Director and Portfolio Manager: Kevin M. Davis

Content Producer: Janelle Rogers

Sr. Development Editor: Carolyn Schweitzer

Media Producer: Lauren Carlson

Portfolio Management Assistant: Casey Coriell **Executive Field Marketing Manager:** Krista Clark

Executive Product Marketing Manager: Christopher Barry

Procurement Specialist: Carol Melville

Full Service Project Management: Katie Ostler, Cenveo Publisher Services

Cover Designer: Cenveo Publisher Services Cover Image: © FatCamera/Getty Images Composition: Cenveo Publisher Services

Printer/Binder: Willard

Cover Printer: Phoenix Color/Hagerstown Text Font: 10/12 ITC Garamond Std

Credits and acknowledgments for material borrowed from other sources and reproduced, with permission, in this text-book appear on the appropriate page within the text.

Every effort has been made to provide accurate and current Internet information in this book. However, the Internet and information posted on it are constantly changing, so it is inevitable that some of the Internet addresses listed in this textbook will change.

Copyright © 2019, 2016, 2012 by Pearson Education, Inc. or its affiliates. All Rights Reserved. Manufactured in the United States of America. This publication is protected by Copyright, and permission should be obtained from the publisher prior to any prohibited reproduction, storage in a retrieval system, or transmission in any form or by any means, electronic, mechanical, photocopying, recording, or likewise. For information regarding permissions, request forms, and the appropriate contacts within the Pearson Education Global Rights & Permissions department, please visit www.pearsoned.com/permissions.

PEARSON and ALWAYS LEARNING are exclusive trademarks in the U.S. and/or other countries owned by Pearson Education, Inc. or its affiliates.

Library of Congress Cataloging-in-Publication Data

CIP is on file with the Library of Congress.

10 9 8 7 6 5 4 3 2 1



ISBN 10: 0-13-478422-7 ISBN 13: 978-0-13-478422-9

Preface

NEW TO THIS EDITION

Like the 11th edition, the 12th edition reflects a combination of both unsolicited and solicited input. Positive feedback suggested aspects of the text that should not be changed—the writing style and the focus on ethical practice, for example. Those aspects remain. Part I, Foundational Concepts and Processes, retains the same six chapters from the 11th edition and adds a seventh chapter on ethics. Part II, Research Designs, includes all of the research design chapters that were covered in the 11th edition. Part III, Working with Quantitative and Qualitative Data, brings together discussions of descriptive statistics, inferential statistics, and qualitative data collection and analysis. New for this edition is the introduction of open source statistics software—R. Part IV, Reporting and Critiquing Research, effectively remains the same.

Content changes reflect the inclusion of new topics and the expansion or clarification of existing topics. There are many improvements in this edition, and we describe the more significant highlights here:

- Chapter 2 is new for this edition with the chapter dedicated to ethics in educational research. This chapter adds to the existing content on informed consent and protection from harm with a new and expanded section on action research and Institutional Review Boards (IRBs) that will be especially helpful for classroom-based, and school-based educational researchers.
- Chapter 4 has undergone significant revision because of the way technology has affected the literature review process. The use of online and digital technologies is growing in popularity and effectiveness for researchers in the field of education and other disciplines. Changes include an expanded Digital Research Tools feature that covers annotation, brainstorming, citation management, organization, and writing management.

- Chapter 7 has been significantly revised to provide an up-to-date discussion of selecting measuring instruments especially as it relates to the use of personality and affective tests in schools.
- Chapter 12 on single-subject experimental research has been updated and expanded to include a classroom-based special education example that breathes life in to the research process for classroom teachers.
- Chapters 18 and 19 on descriptive and inferential statistics have been updated, and new for this edition is the introduction of open-sourced statistical software R. R is a little different than Excel and SPSS in that it is open-source (read: free) but in order to operate R you need some very basic coding skills. This may frighten some readers from the start, but don't worry. We are going to send the reader off with a nice start to R programming and offer suggestions for future reading that will enhance one's skillset.

In addition, we have added new tables and figures throughout the text. Every chapter has been edited and updated. References have been updated as well.

MyLab for Education

One of the most visible changes in the new edition, also one of the most significant, is the expansion of the digital learning and assessment resources embedded in the etext and the inclusion of *MyLab* in the text. *MyLab for Education* is an online homework, tutorial, and assessment program designed to work with the text to engage learners and to improve learning. Within its structured environment, learners practice what they learn in the etext, test their understanding, and receive feedback to guide their learning and ensure their mastery of key learning outcomes. The *MyLab* portion of the new edition of *Educational Research* is

designed to help learners (1) understand the basic vocabulary of educational research, (2) get handson experiences in reading and evaluating research articles, and (3) get guided practice in planning and developing a research proposal and in collecting and analyzing research data. The resources in *MyLab for Education* with *Educational Research:* Competencies for Analysis and Applications, 12th edition include:

- Self-Check assessments with feedback throughout the etext help readers assess how well they have mastered content.
- Two kinds of *Application Exercises*, all with feedback, either help students learn how to read, understand, and evaluate research articles or give students opportunities to practice specific research tasks like collecting and analyzing research data or planning and writing up a proposal.

PHILOSOPHY AND PURPOSE

This text is designed primarily for use in the introductory course in educational research that is a basic requirement for many graduate programs. Because the topic coverage of the text is relatively comprehensive, it may be easily adapted for use in either a senior-level undergraduate course or a more advanced graduate-level course.

The philosophy that guided the development of the current and previous editions of this text was the conviction that an introductory research course should be more oriented toward skill and application than toward theory. Thus, the purpose of this text is for students to become familiar with research mainly at a "how-to" skill and application level. The authors do not mystify students with theoretical and statistical jargon. They strive to provide a down-to-earth approach that helps students acquire the skills and knowledge required of a competent consumer and producer of educational research. The emphasis is not just on what the student knows but also on what the student can do with what he or she knows. It is recognized that being a "good" researcher involves more than the acquisition of skills and knowledge; in any field, important research is usually produced by those who through experience have acquired insights, intuitions, and strategies related to the research process. Research of any worth, however, is rarely conducted in the absence of basic research skills and knowledge. A fundamental assumption of this text is that the competencies required of a competent consumer of research overlap considerably with those required of a competent producer of research. A person is in a much better position to evaluate the work of others after she or he has performed the major tasks involved in the research process.

ORGANIZATION AND STRATEGY

The overall strategy of the text is to promote students' attainment of a degree of expertise in research through the acquisition of knowledge and by involvement in the research process.

Organization

In the 12th edition, Part I, Foundational Concepts and Processes, includes discussion of the scientific and disciplined inquiry approach and its application in education. The main steps in the research process and the purpose and methods of the various research designs are discussed. In Part I, each student selects and delineates a research problem of interest that has relevance to his or her professional area. Throughout the rest of the text, the student then simulates the procedures that would be followed in conducting a study designed to investigate the research problem; each chapter develops a specific skill or set of skills required for the execution of such a research design. Specifically, the student learns about the application of the scientific method in education (Chapter 1) and the ethical considerations that affect the conduct of any educational research (Chapter 2), identifies a research problem and formulates hypotheses (Chapter 3), conducts a review of the related literature (Chapter 4), develops a research plan (Chapter 5), selects and defines samples (Chapter 6), and evaluates and selects measuring instruments (Chapter 7). Throughout these chapters are parallel discussions of quantitative and qualitative research constructs. This organization, with increased emphasis on ethical considerations in the conduct of educational research and the skills needed to conduct a comprehensive review of related literature, allows the student to see the similarities and differences in research designs and to understand more fully how the nature of the research question influences the selection of a research design. Part II, Research Designs, includes description and discussion of different quantitative research designs, qualitative research designs, mixed methods research designs, and action research designs. Part III, Working with Quantitative and Qualitative Data, includes two chapters devoted to the statistical approaches and the analysis and interpretation of quantitative data, and two chapters describing the collection, analysis, and interpretation of qualitative data. Part IV, Reporting and Critiquing Research, focuses on helping the student prepare a research report, either for the completion of a degree requirement or for publication in a refereed journal, and an opportunity for the student to apply the skills and knowledge acquired in Parts I through III to critique a research report.

Strategy

This text represents more than just a textbook to be incorporated into a course; it is a total instructional system that includes stated learning outcomes, instruction, and procedures for evaluating each outcome. The instructional strategy of the system emphasizes the demonstration of skills and individualization within this structure. Each chapter begins with a list of learning outcomes that describes the knowledge and skills that the student should gain from the chapter. In many instances, learning outcomes may be assessed either as written exercises submitted by students or by tests, whichever the instructor prefers. In most chapters, a task to be performed is described next. Tasks require students to demonstrate that they can perform particular research skills. Because each student works with a different research problem, each student demonstrates the competency required by a task as it applies to his or her own problem. With the exception of Chapter 1, an individual chapter is directed toward the attainment of only one task (occasionally, students have a choice between a quantitative and qualitative task).

Text discussion is intended to be as simple and straightforward as possible. Whenever feasible, procedures are presented as a series of steps, and concepts are explained in terms of illustrative examples. In a number of cases, relatively complex topics or

topics beyond the scope of the text are presented at a very elementary level, and students are directed to other sources for additional, in-depth discussion. There is also a degree of intentional repetition; a number of concepts are discussed in different contexts and from different perspectives. Also, at the risk of eliciting more than a few groans, an attempt has been made to sprinkle the text with touches of humor—a hallmark of this text spanning four decades-and perhaps best captured by the pictures and quotes that open each chapter. Each chapter includes a detailed, often lengthy summary with headings and subheadings directly parallel to those in the chapter. The summaries are designed to facilitate both the review and location of related text discussion. Finally, each chapter (or part) concludes with suggested criteria for evaluating the associated task and with an example of the task produced by a former introductory educational research student. Full-length articles, reprinted from the educational research literature, appear at the ends of all chapters presenting research designs and serve as illustrations of "real-life" research using that design. For the 12th edition all of these articles have been annotated with descriptive and evaluative annotations.

SUPPLEMENTARY MATERIALS

The following resources are available for instructors to download from www.pearsonhighered.com/educator. Enter the author, title of the text, or the ISBN number, then select this text, and click on the "Resources" tab. Download the supplement you need. If you require assistance in downloading any resources, contact your Pearson representative.

Instructor's Resource Manual With Test Bank

The *Instructor's Resource Manual with Test Bank* is divided into two parts. The *Instructor's Resource Manual* contains, for each chapter, suggested activities that have been effectively used in Educational Research courses, strategies for teaching, and selected resources to supplement the textbook content. The test bank contains multiple-choice items covering the content of each chapter, newly updated for this edition, and can be printed and edited or used with TestGen[®].

TestGen®

TestGen is a powerful test generator available exclusively from Pearson Education publishers. You install TestGen on your personal computer (Windows or Macintosh) and create your own tests for classroom testing and for other specialized delivery options, such as over a local area network or on the Web. A test bank, which is also called a Test Item File (TIF), typically contains a large set of test items, organized by chapter, and ready for your use in creating a test based on the associated textbook material. Assessments may be created for both print and testing online.

The tests can be downloaded in the following formats:

TestGen Testbank file—PC TestGen Testbank file—MAC TestGen Testbank—Blackboard 9 TIF TestGen Testbank—Blackboard CE/Vista (WebCT) TIF Angel Test Bank (zip) D2L Test Bank (zip) Moodle Test Bank Sakai Test Bank (zip)

PowerPoint® Slides

The PowerPoint® slides highlight key concepts and summarize text content to help students understand, organize, and remember core concepts and ideas. They are organized around chapter learning outcomes to help instructors structure class presentations.

ACKNOWLEDGMENTS

I sincerely thank everyone who provided input for the development of this edition. The following individuals made thoughtful and detailed suggestions and comments for improving the 12th edition: Jacqueline Swank, University of Florida; Raymond W. Francis, Central Michigan University; Robin Lund, University of Northern Iowa; Alane Starko, Eastern Michigan University; Vivian Ikpa, Temple University; Christian Kimm, California State University, Los Angeles. These reviewers contributed greatly to the 12th edition and their efforts are very much appreciated.

I would also like to acknowledge the staff at Pearson, without whose guidance (and patience!) this text would not have become a reality. In particular, I thank Kevin Davis, Director & Portfolio Manager, for working with me on the 12th edition of the text so as to build on what we achieved with the previous editions. Kevin has been my friend and mentor since he offered my first textbook contract in 1997, and I am indebted to him for his encouragement and support of my writing. Kevin worked diligently to ensure a quality, user-friendly, academically coherent text and patiently kept me on track in order to meet publication deadlines. His feedback on chapter drafts was insightful and important to the development of this 12th edition. Kevin has taught me a great deal about writing, and I will always be indebted to him for trusting me with stewardship of this wonderful text. The publication of this 12th edition also coincides with the end of my tenure at my academic home for the past 29 years: Southern Oregon University. I am now officially an Emeritus Professor and looking forward to dedicating more time to writing without the time commitment of teaching full time. At the risk of embarrassing Kevin, I can state with confidence that the past 20 years of my professorial career exceeded all of my expectations because of the opportunities Kevin has given me. Thank you.


This edition benefited from the efforts of my Developmental Editor Carolyn Schweitzer. This is my first collaboration with Carolyn and I am looking forward to working with her on future editions of Educational Research and Action Research. While we have never met face-to-face, I trust and respect all the contributions she has made to my work and benefit greatly from Carolyn's creative thinking about how to make an educational research textbook meaningful and fun. Also at Pearson, Janelle Rogers ably shepherded the manuscript through development and production. An author does not take on the task of a major revision of a text of this magnitude without the commitment and support of excellent editors. Kevin and Carolyn were instrumental in the development of this edition and I sincerely thank them for their professionalism, patience, caring, and sense of humor.

I believe that I have made a positive contribution to this text, now my fifth edition, and added to the wisdom of earlier editions by L. R. Gay and Peter Airasian. Long-time users of the text will still "hear" Lorrie Gay's voice throughout the text, but increasingly there is an Aussie accent and sense of humor creeping its way into the pages!

I wish to thank my friend and colleague Dr. Adam Jordan (Associate Professor, University of North Georgia) for his thoughtful work on revising the descriptive and inferential statistics chapters and feedback and contributions on other quantitative chapters in the text. Similarly, my friend and colleague at Southern Oregon University, Dr. Dale Vidmar, was instrumental in the revision of the reviewing the literature chapter.


Finally, I want to thank my best friend and wife, Dr. Donna Mills (Emeritus Professor, Southern Oregon University), and my son, Jonathan, for their love, support, and patience. Their commitment to my work is always appreciated and never taken for granted. The completion of this edition signals another new era in my life as my son Jonathan has now graduated from college, and Donna and I prepare for retirement after long university careers.

Geoff Mills Emeritus Professor Southern Oregon University



Brief Contents

a	THE FOUNDATIONAL CONCEPTS AND		CHA	PTER 13	NARRATIVE RESEARCH	350
	PROCESSES		CHA	PTER 14	ETHNOGRAPHIC RESEARCH	376
	CHAPTER 1 INTRODUCTION TO		CHA	PTER 15	CASE STUDY RESEARCH	402
	EDUCATIONAL RESEARCH	2	CHA	PTER 16	MIXED METHODS RESEARCH	- 1:
	CHAPTER 2 ETHICS IN EDUCATIONAL				G QUALITATIVE AND	
	RESEARCH	60	QUA	NTITATI	/E METHODS	428
	CHAPTER 3 SELECTING AND DEFINING		CHA	PTER 17	ACTION RESEARCH	450
	A RESEARCH PROBLEM	76	Part III	MORKI	NG WITH QUANTITATIVE	
	CHAPTER 4 REVIEWING THE LITERATURE	94	art III		UALITATIVE DATA	
	CHAPTER 5 PREPARING AND EVALUATING	3	6114		The Country of the Co	471
	A RESEARCH PLAN	128		PTER 18	DESCRIPTIVE STATISTICS	474
	CHAPTER 6 SELECTING A SAMPLE	146	CHA	PTER 19	INFERENTIAL STATISTICS	500
	CHAPTER 7 SELECTING MEASURING			PTER 20	QUALITATIVE DATA	
	INSTRUMENTS	166	COL	ECTION		548
	rt II RESEARCH DESIGNS			PTER 21		
d	RESEARCH DESIGNS	-	DATA	ANALY	SIS AND INTERPRETATION	566
	CHAPTER 8 SURVEY RESEARCH	200	Part IV	REPOR	TING AND CRITIQUING	
	CHAPTER 9 CORRELATIONAL RESEARCH	222		RESEA		
	CHAPTER 10 CAUSAL-COMPARATIVE		СНА	PTER 22	PREPARING A RESEARCH	
	RESEARCH	248	REPO		TREFARING A RESEARCH	582
	CHAPTER 11 EXPERIMENTAL RESEARCH	272		PTER 23	EVALUATING A RESEARCH	002
	CHAPTER 12 SINGLE-SUBJECT		REPO		L MALOATHAO A NESEANCH	608
	EXPERIMENTAL RESEARCH	320				



Contents

PART I FOUNDATIONAL CONCEPTS AND PROCESSES		Gaining Entry to a Research Site Summary Performance Criteria Task 1D	69 73 73
CHAPTER 1 INTRODUCTION TO			
EDUCATIONAL RESEARCH	2	CHAPTER 3 SELECTING AND DEFINING	
Tasks 1A, 1B	3	A RESEARCH PROBLEM	76
Task 1C	3	Task 2	7
Welcome!	3	The Research Problem	77
The Scientific Method	4	Identifying a Research Problem	77
Limitations of the Scientific Method	4	Sources of Research Problems	78
Application of the Scientific Method in Education	5	Narrowing the Problem	8
Different Approaches to Educational Research	6	Characteristics of Good Problems	82
The Continuum of Research Philosophies	6	Stating the Research Problem	8
Quantitative Research	6	Developing Research Questions	83
Qualitative Research	7	Formulating and Stating a Hypothesis	8.
Mixed Methods Research	8	Definition and Purpose of Hypotheses in	
Characteristics of Quantitative and Qualitative		Quantitative Studies	8
Research Approaches	8	Types of Hypotheses	8
Classification of Research by Design	10	Stating the Hypothesis	8
Quantitative Approaches	10	Testing the Hypothesis	8
Qualitative Approaches	13	Definition and Purpose of Hypotheses in	
Classification of Research by Purpose	16	Qualitative Studies	8
Basic and Applied Research	16	Summary	9
Evaluation Research	17	Performance Criteria Task 2	93
Research and Development (R&D)	17		
Action Research	17	CHAPTER 4 REVIEWING THE LITERATURE	90
Summary	20	Task 3A	9.
Performance Criteria Task 1	23	Task 3B	95
Tasks 1A and 1B	23	Review of Related Literature: Purpose and Scope	9.
Task 1C	23	Qualitative Research and the Review of	
Task 1A Quantitative Example	24	Related Literature	9
Task 1B Qualitative Example	48	Identifying Keywords and Identifying, Evaluating, and Annotating Sources	97
CHAPTER 2 ETHICS IN EDUCATIONAL		Identifying Keywords	9
RSEARCH	60	Identifying Your Sources	9
		Evaluating Your Sources	10
Task 1D	61	Annotating Your Sources	11
Ethical Codes	61 62	Analyzing, Organizing, and Reporting the Literature	114
Informed Consent and Protection from Harm		Make an Outline	114
Deception	63	Analyze Each Reference in Terms of Your Outline	11.
Ethical Issues Unique to Qualitative Research	64	Analyze the References Under Each Subheading	A A
Navigating Ethical Issues in Qualitative Research Action Research and IRBs	65	for Similarities and Differences Give a Meaningful Overview of Past Research	110
Action Research and IRBS	67	Cilve a Ivieaningthi Civerview of Past Research	110

Discuss the References Least Related to Your Prob First and Those Most Related to Your Problem Just Refere the Statement of the Hypothesis	st	CHAPTER 7 SELECTING MEASURING INSTRUMENTS	166
Before the Statement of the Hypothesis	116	Task 6	167
Conclude the Review with a Brief Summary of the Literature and Its Implications	116	Vignette: Big Pine School District	167
Meta-Analysis	119	Constructs	167
Summary	121	Variables	168
Performance Criteria Tasks 3A and 3B	124	Measurement Scales and Variables	168
Tasks 3A and 3B	124	Quantitative and Qualitative Variables	170
Task 3 Example	125	Dependent and Independent Variables	170
		Characteristics of Measuring Instruments	171
		Instrument Terminology	171
CHAPTER 5 PREPARING AND EVALUATING	G	Quantitative and Qualitative Data Collection Method	ds 172
A RESEARCH PLAN	128	Interpreting Instrument Data	172
Task 4A	129	Types of Measuring Instruments	173
Task 4B	129	Cognitive Tests	173
	129	Affective Tests	174
Definition and Purpose of a Research Plan Components of the Quantitative Research Plan	130	Projective Tests	177
Introduction Section	130	Criteria for Good Measuring Instruments	178
Method Section	131	Validity of Measuring Instruments	178
Data Analysis	133	Reliability of Measuring Instruments	182
Time Schedule	133	Test Selection, Construction, and Administration	187
Budget	133	Selecting a Test	187
Components of the Qualitative Research Plan	134	Sources of Test Information	188
Prior Fieldwork	134	Selecting from Alternatives	190
Title	134	Constructing Tests	191
Introduction Section	134	Test Administration	192
Research Procedures Section	135	Summary	194
Appendixes	139	Performance Criteria Task 6	197
Revising and Improving the Research Plan	139	Task 6 Example	198
Summary	140		
Performance Criteria Task 4	142	PART II RESEARCH DESIGNS	
Task 4 Example	143		
lask + Example	143	CHAPTER 8 SURVEY RESEARCH	200
CHAPTER 6 SELECTING A SAMPLE	146	Task 7A	201
Task 5A	147	Survey Research: Definition and Purpose	202
Task 5B	147	Survey Research Designs	202
	147	Cross-Sectional Surveys	202
Sampling in Quantitative Research Defining a Population	148	Longitudinal Surveys	203
Selecting a Random Sample	148	Conducting Survey Research	203
Determining Sample Size	155	Conducting a Questionnaire Study	204 208
Avoiding Sampling Error and Bias	157	Administering the Questionnaire	
Selecting a Nonrandom Sample	158	Summary Example: Summary Study	214
Sampling in Qualitative Research	159	Example: Survey Study	216
Selecting Research Participants: Purposive	137		
Sampling Approaches	160	CHAPTER 9 CORRELATIONAL RESEARCH	222
Determining Sample Size	161	Task 7B	223
Summary	162	Correlational Research: Definition and Purpose	224
Performance Criteria Task 5	164	The Correlational Research Process	225
Task 5A Example	165	Problem Selection	225


Participant and Instrument Selection	225	Internal Validity	329
Design and Procedure	225	Replication	330
Data Analysis and Interpretation	225	Single-Subject Experimental Research Design in Action	330
Relationship Studies	229	Summary	333
Data Collection	229	Performance Criteria Task 7	335
Data Analysis and Interpretation	230	Task 7 Example	336
Prediction Studies	232	Example: Single-Subject Study	338
Data Collection	233		
Data Analysis and Interpretation	233	CHAPTER 13 NARRATIVE RESEARCH	350
Other Correlation-Based Analyses	234	Task 8A	351
Problems to Consider in Interpreting Correlation		Narrative Research: Definition and Purpose	352
Coefficients	235	Types of Narrative Research	353
Summary	236	Narrative Analysis and the Analysis of Narrative	354
Example: Correlational Study	239	The Narrative Research Process	354
		Key Characteristics of Narrative Research	356
CHAPTER 10 CAUSAL-COMPARATIVE		Narrative Research Techniques	356
RESEARCH	248	Restorying	357
Task 7C	249	Oral History	358
Causal–Comparative Research: Definition and Purpose		Examining Photographs, Memory Boxes,	
The Causal–Comparative Research Process	253	and Other Artifacts	358
Design and Procedure	253	Storytelling	358
Control Procedures	254	Letter Writing	358
Data Analysis and Interpretation	255	Autobiographical and Biographical Writing	359
Summary	257	Other Narrative Data Sources	359
Example: Causal–Comparative Study	258	Writing the Narrative	359
Example. Causal-Comparative Study	230	Summary	361
CHAPTER 11 EXPERIMENTAL RESEARCH	272	CHAPTER 14 ETHNOGRAPHIC RESEARCH	376
Task 7D	273	Task 8B	377
Experimental Research: Definition and Purpose	274	Ethnographic Research: Definition and Purpose	378
The Experimental Process	275	The Ethnographic Research Process	379
Manipulation and Control	276	Key Characteristics of Ethnographic Research	381
Threats to Experimental Validity	277	Types of Ethnographic Research	382
Threats to Internal Validity	278	Ethnographic Research Techniques	383
Threats to External Validity	281	Participant Observation	383
Control of Extraneous Variables	286	Field Notes	385
Group Experimental Designs	288	Observing and Recording Everything	
Single-Variable Designs	289	You Possibly Can	387
Factorial Designs	297	Looking for Nothing in Particular; Looking for	
Summary	300	Bumps and Paradoxes	388
		Summary	390
CHAPTER 12 SINGLE-SUBJECT	55	CHAPTER 15 CASE STUDY RESEARCH	402
EXPERIMENTAL RESEARCH	320	Task 8C	403
Task 7E	321	Case Study Research: Definition and Purpose	404
Single-Subject Experimental Designs	322	When to Use Case Study Research	405
Single-Subject versus Group Designs	322	Characteristics of Case Study Research	405
The Single-Variable Rule	322	Case Study Research Design	406
Types of Single-Subject Designs	322	Sample Selection in Case Study Research	408
Data Analysis and Interpretation	328	Data Collection Techniques	408
Threats to Validity	328	Conducting and Analyzing Multiple Case Studies	409
External Validity	328	Summary	412

CHAPTER 16	MIXED METHODS RESEARCH INTEGRATING QUANTITATIVE		PART III WORKING WITH QUANTITATIVE AND QUALITATIVE DATA		
	AND QUALITATIVE RESEARCH	ł			
	DESIGNS	428 429	CHAPTER 18 DESCRIPTIVE STATISTICS 4	174	
Task 8D			The Word Is Statistics, Not Sadistics	475	
	esearch: Definition and Purpose	430		475	
,	ked Methods Research Designs	431		476	
	ry Sequential (QUAN → qual)	424		476	
Design		431		476	
	ry Sequential (QUAL → quan)	432		477	
Deisgn The Converge	nt Parallel (QUAN + QUAL) Design	433	11	477	
	d Methods Research	433	Measures of Central Tendency		
	s Using Mixed Method Designs	435	Measures of Variability		
Evaluating a Mixe		435	The Normal Curve		
Summary	a Wethous Study	437	The Normal Curve Skewed Distributions		
Performance Crite	oria Task 8	438	Measures of Relative Position	485	
Task 8 Exampl		439	Measures of Relationship	488	
rask o Exampl		437		491	
				492	
CHAPTER 17	ACTION RESEARCH	450		493	
Task 9		451		493	
	Definition and Purpose	452		495	
	s of Action Research	452		496	
-	ch Is Persuasive and Authoritative	452		497	
Action Research		453			
	ch Is Accessible	453	CHAPTER 19 INFERENTIAL STATISTICS 5	500	
	ch Challenges the Intractability				
	he Educational System	453		501	
Action Research	ch Is Not a Fad	453	Chandrad France	501	
Types of Action Re	esearch	454		501	
Critical Action	Research	454	31	504	
Practical Actio	n Research	455	3	504	
Levels of Action R	esearch	455		505 507	
The Action Resear	rch Process	456	31		
Identifying an	Area of Focus	457	9	510510	
Data Collectio	n, Analysis, and Interpretation	458	3 3 3	511	
Action Plannin	g	458		518	
Summary		460		521	
Performance Crite	eria and Examples Task 9	461	, 3	525	
Write an Area	-of-Focus Statement	461	Other Investigative Techniques: Data Mining,	323	
Define the Var	iables	461		528	
Develop Resea	arch Questions	461	Types of Parametric and Nonparametric	0_0	
Describe the I	ntervention or Innovation	461		529	
	Membership of the Action		Calculating Inferential Statistics Using R	530	
Research Grou		461		531	
	otiations That Need to Be Undertaken		Calculating the t Test for Nonindependent		
Develop a Tim		462		533	
	tement of Resources	462	Calculating ANOVA with Post Hoc Multiple		
	Collection Ideas	462		533	
Example: Action	on Research	463	Calculating Multiple Regression Using R	535	

Calculating Chi Square Using R	535	Format and Style	585
If You "R" Still Onboard	536	Formatting Theses and Dissertations	586
Summary	538	Preliminary Pages	586
Performance Criteria Task 10	542	The Main Body	589
Task 10 Example	543	References	590
		Appendixes	59
CHAPTER 20 QUALITATIVE DATA		Writing for Journal Publication	591
COLLECTION	548	Summary	593
Data Collection Sources and Techniques	549	Performance Criteria Task 11	595
Observing	549	Task 11 Example	596
Interviewing	554		
Questionnaires	556	CHAPTER 23 EVALUATING A RESEARCH	
Examining Records	557	REPORT	608
Validity and Reliability in Qualitative Research	558		
Validity in Qualitative Research	558	Task 12	609
Reliability in Qualitative Research	562	General Evaluation Criteria	609
Getting Started	563	Introduction	610
Summary	564	Method	610
		Results	611
CHAPTER 21 QUALITATIVE RESEARCH:		Discussion (Conclusions and Recommendations)	611
DATA ANALYSIS AND		Abstract or Summary	611
INTERPRETATION	566	Design-Specific Evaluation Criteria	612
Data Analysis and Interpretation: Definition	536 538 538 542 543 DATA VW 548 Su ques 549 554 556 557 8 Research 558 558 564 RESEARCH: SIS AND TION 566 efinition 567 ection 567 ection 568 arch Data 568 arch Data 568 arch Data 568 570 570 570 570 570 570 570 570 570 570	Survey Research	612
and Purpose	567	Correlational Research	612
Data Analysis During Data Collection		Causal–Comparative Research	612
Data Analysis After Data Collection		Experimental Research	612
Steps in Analyzing Qualitative Research Data		Single-Subject Research	613
Reading/Memoing		Qualitative Research (in General)	613
Describing	570	Evaluating Validity and Reliability in Qualitative Studies	613
Classifying	570	Narrative Research	614
Data Analysis Strategies	570	Ethnographic Research	614
Identifying Themes	570	Case Study Research	614
Coding Surveys, Interviews, and Questionnaires	571	Mixed Methods Research	614
Asking Key Questions	573	Action Research	614
Doing an Organizational Review	574	Summary	615
Developing a Concept Map	574	Performance Criteria Task 12	616
Analyzing Antecedents and Consequences	574	Task 12 Example	617
Displaying Findings	575	rask 12 Example	017
Stating What Is Missing	575	Appendix A Statistical References	631
Qualitative Data Analysis: An Example	575		
Data Interpretation Strategies	578	Appendix B Suggested Responses	657
Ensuring Credibility in Your Study	579		
Summary	580	Glossary	663
PART IV REPORTING AND CRITIQUING RESE	ARCH	Name Index	673
		Subject Index	681
CHAPTER 22 PREPARING A RESEARCH			
REPORT	582		
Task 11	583		

583

Guidelines for Writing a Research Report



Research Articles

CHAPTER 1

Can Instructional and Emotional Support in the First-Grade Classroom Make a Difference for Children at Risk of School Failure? 24

Developing Teacher Epistemological Sophistication About Multicultural Curriculum: A Case Study? 48

CHAPTER 8

To What Extent Are Literacy Initiatives Being Supported: Important Questions for Administrators? 216

CHAPTER 9

Parental Involvement and Its Influence on the Reading Achievement of 6th Grade Students? 239

CHAPTER 10

Comparing Longitudinal Academic Achievement of Full-Day and Half-Day Kindergarten Students? 258

CHAPTER 11

Effects of Mathematical Word Problem–Solving Instruction on Middle School Students with Learning Problems? 304

CHAPTER 12

Effects of Functional Mobility Skills Training for Young Students with Physical Disabilities? 338

CHAPTER 13

For Whom the School Bell Tolls: Conflicting Voices Inside an Alternative High School? 362

CHAPTER 14

Preparing Preservice Teachers in a Diverse World? 392

CHAPTER 15

Using Community as a Resource for Teacher Education: A Case Study? 414

CHAPTER 16

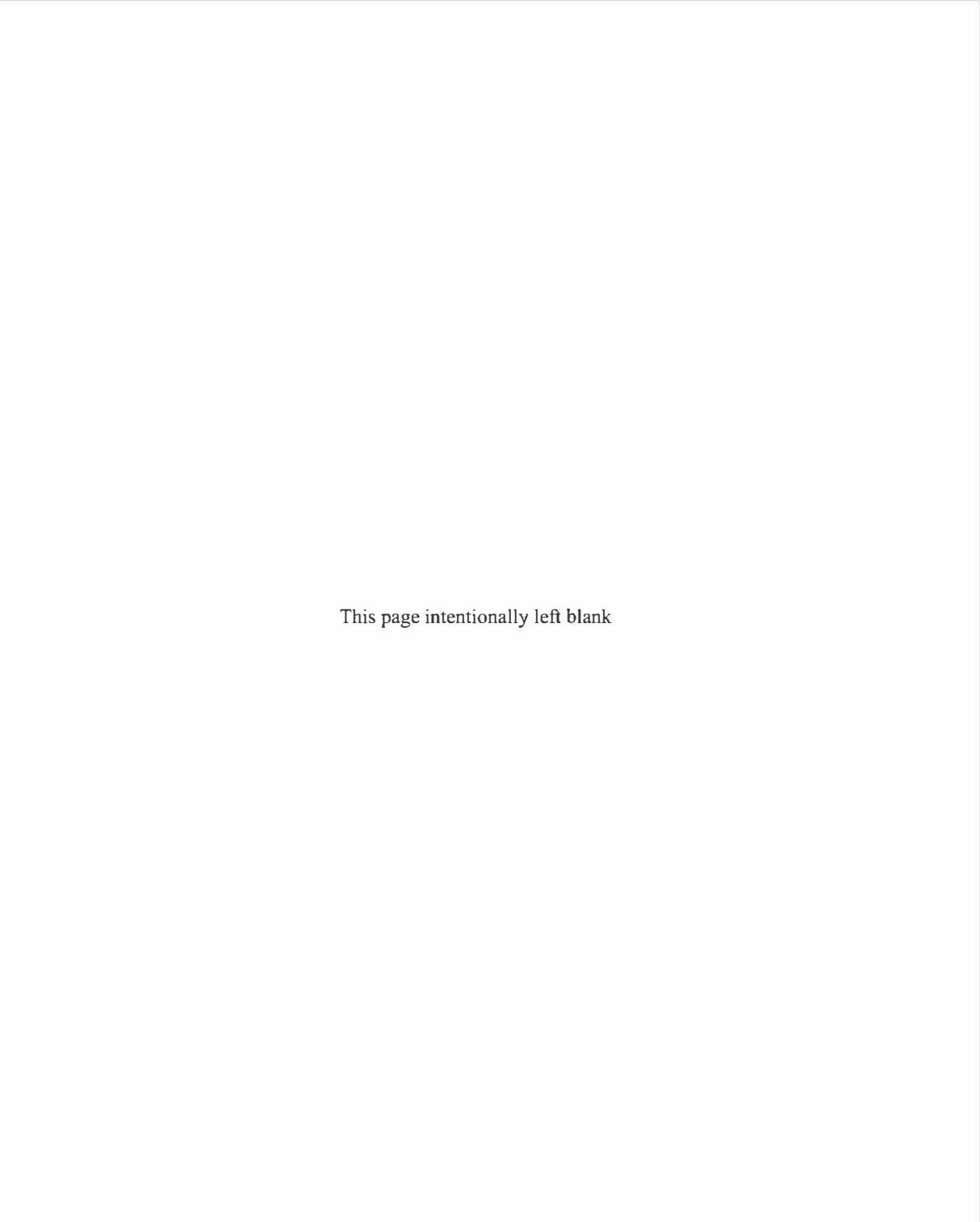
How Should Middle-School Students with LD Approach Online Note Taking? A Mixed Methods Study? 442

CHAPTER 17

"Let's Talk": Discussions in a Biology Classroom: An Action Research Project? 463

CHAPTER 23

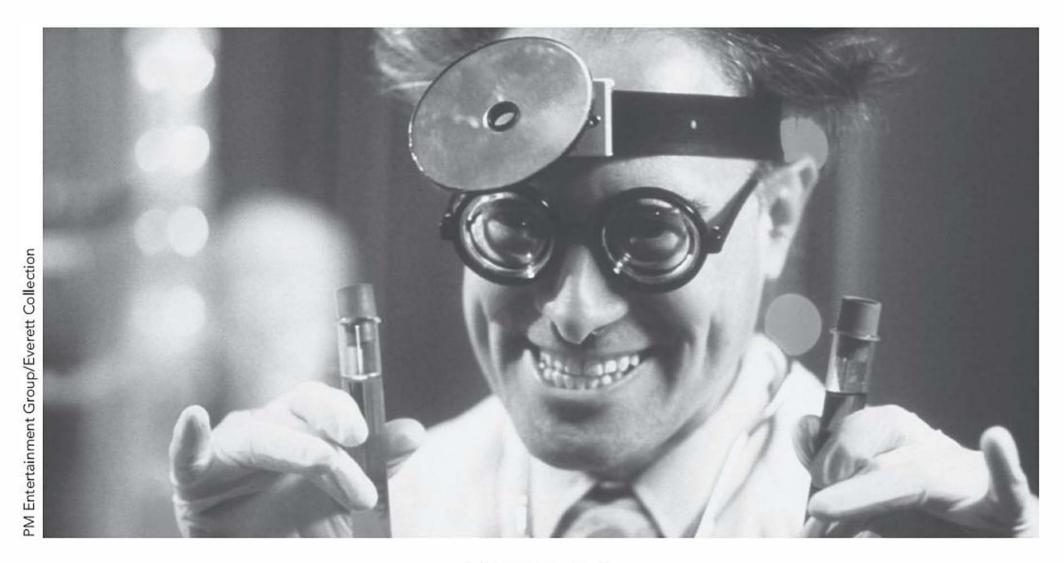
Gender and Race as Variables in Psychosocial Adjustment to Middle and High School? 617



EDUCATIONAL RESEARCH

CHAPTER ONE

Introduction to Educational Research



Little Heroes 3, 2002

"Despite a popular stereotype that depicts researchers as spectacled, stoop-shouldered, elderly gentlemen...who endlessly add chemicals to test tubes, every day thousands of men and women of all ages and postures conduct educational research in a wide variety of settings." (p. 3)

LEARNING OUTCOMES

After reading Chapter 1, you should be able to do the following:

- **1.1** Briefly describe the reasoning involved in the scientific method.
- 1.2 Explain why researchers would use quantitative, qualitative, mixed methods, or action research designs to address a specific research problem.
- 1.3 Briefly define and state the major characteristics of these research designs: survey, correlational, causal–comparative, experimental, single-subject, narrative, ethnographic, case study, mixed methods, and action research.
- 1.4 Explain the purposes of basic research, applied research, evaluation research, research and development (R&D), and action research.

Completing Chapter 1 should enable you to perform the following tasks:

TASKS 1A, 1B

Identify and briefly state the following for both research studies at the end of this chapter:

- 1. The research design
- 2. The rationale for the choice of the research design
- 3. The major characteristics of the research design, including research procedures, method of analysis, and major conclusions (See Performance Criteria, p. 23.)

TASK 1C

Classify given research studies based on their characteristics and purposes. (See Performance Criteria, p. 23.)

WELCOME!

If you are taking a research course because it is required in your program of studies, raise your right hand. If you are taking a research course because it seems like it will be a really fun elective, raise your left hand. We thought you may not be here of your own free will. Although you may be required to take this course, you are not the innocent victim of one or more sadists. Your professors have several legitimate reasons for believing this research course is an essential component of your education.

First, educational research findings contribute significantly to both educational theory and educational practice. As a professional, you need to know how to find, understand, and evaluate these findings. And when you encounter research findings in professional publications or in the media, you have a responsibility, as a professional, to distinguish between legitimate and ill-founded research claims. Second, although many of you will be primarily critical consumers of research, some of you will decide to become educational researchers. A career in research opens the door to a variety of employment opportunities in universities, research centers, and business and industry.

Despite a popular stereotype that depicts researchers as spectacled, stoop-shouldered, elderly gentlemen (a stereotype I am rapidly approaching!) who endlessly add chemicals to test tubes, every day thousands of men and women of all ages and postures conduct educational research in a wide variety of settings. Every year many millions of dollars are spent in the quest for knowledge related to teaching and learning. For example, in 2017 the U.S. Department of Education budget was \$69.4 billion, which included an allocation of \$180 million for "[e]ducation innovation and research" (www2. ed.gov/about/overview/budget/budget17/budgetfactsheet.pdf). Educational research has contributed many findings concerning principles of behavior, learning, and retention of knowledge-many of which can also be applied to curriculum, instruction, instructional materials, and assessment techniques. Both the quantity and the quality of research are increasing, partly because researchers are better trained. Educational research classes have become core components of preservice teacher education programs, as well as the cornerstone of advanced degree programs.

We recognize that educational research is a relatively unfamiliar discipline for many of you. Our

first goals, then, are to help you acquire a general understanding of research processes and to help you develop the perspective of a researcher. We begin by examining the scientific method.

THE SCIENTIFIC METHOD

What is knowledge? And how do we come to "know" something? Experience is certainly one of the fundamental ways we come to know about and understand our world. For example, a child who touches something hot learns that high heat hurts. We know other things because a trusted authority, such as a parent or a teacher, told us about them. Most likely, much of your knowledge of current world events comes secondhand, from things you have read or heard from a source you trust.

Another way we come to know something is through thinking, through reasoning. Reasoning refers to the process of using logical thought to reach a conclusion. We can reason *inductively* or *deductively*. **Inductive reasoning** involves developing generalizations based on observation of a limited number of related events or experiences. Consider the following example of inductive reasoning:

Observation: An instructor examines five research textbooks. Each contains a chapter about sampling.

Generalization: The instructor concludes that all research textbooks contain a chapter about sampling.

Deductive reasoning involves essentially the reverse process—arriving at specific conclusions based on general principles, observations, or experiences (i.e., generalizations)—as shown in the next example.

Observations: All research textbooks contain a chapter on sampling. The book you are reading is a research text.

Generalization: This book must contain a chapter on sampling. (Does it?)

Although people commonly use experience, authority, inductive reasoning, and deductive reasoning to learn new things and draw new conclusions from that knowledge, each of these approaches to understanding has limitations when used in isolation. Some problems associated with experience and authority as sources of knowledge are graphically illustrated in a story told about Aristotle. According to

the story, one day Aristotle caught a fly and carefully counted and recounted the legs. He then announced that flies have five legs. No one questioned the word of Aristotle. For years his finding was accepted uncritically. Unfortunately, the fly that Aristotle caught just happened to be missing a leg! Whether or not you believe the story, it illustrates the limitations of relying on personal experience and authority as sources of knowledge.

The story also points out a potential problem with inductive reasoning: Generalizing from a small sample, especially one that is atypical, can lead to errors. Deductive reasoning, too, is limited by the evidence in the original observations. If every research text really does have a chapter on sampling, and if this book really is a research text, then it follows that this book must have a chapter on sampling. However, if one or more of the premises is false (perhaps some research texts do not have a chapter on sampling), your conclusion may also be wrong.

When we rely exclusively on these common approaches to knowing, the resulting knowledge is susceptible to error and may be of limited value to understanding the world beyond our immediate experience. However, experience, authority, and inductive and deductive reasoning are very effective when used together as integral components of the scientific method. The scientific method is an orderly process entailing a number of steps: recognition and definition of a problem, formulation of hypotheses, collection of data, analysis of data, and statement of conclusions regarding confirmation or disconfirmation of the hypotheses (i.e., a researcher forms a hypothesis—an explanation for the occurrence of certain behaviors, phenomena, or events—as a way of predicting the results of a research study and then collects data to test that prediction). These steps can be applied informally to solve everyday problems such as the most efficient route to take from home to work or school, the best time to go to the bank, or the best kind of computer to purchase. The more formal application of the scientific method is standard in research; it is more efficient and more reliable than relying solely on experience, authority, inductive reasoning, and deductive reasoning as sources of knowledge.

Limitations of the Scientific Method

The steps in the scientific method guide researchers in planning, conducting, and interpreting research studies. However, it is important to recognize some limitations of the method. First, the scientific method cannot answer all questions. For example, applying the scientific method will not resolve the question "Should we legalize euthanasia?" The answers to questions like this one are influenced by personal philosophy, values, and ethics.

Second, application of the scientific method can never capture the full richness of the individuals and the environments under study. Although some applications of the method lead to deeper understanding of the research context than others, no application—and in fact no research approach—provides full comprehension of a site and its inhabitants. No matter how many variables one studies or how long one is immersed in a research context, other variables and aspects of context will remain unexamined. Thus, the scientific method and, indeed, all types of inquiry give us a simplified version of reality.

Third, our measuring instruments always have some degree of error. The variables we study are often proxies for the real behavior we seek to examine. For example, even if we use a very precisely constructed multiple-choice test to assess a person's values, we will likely gather information that gives us a picture of that person's beliefs about his or her values. However, we aren't likely to have an adequate picture of how that person acts, which may be the better reflection of the person's real values.

More broadly, all educational inquiry, not just the scientific method, is carried out with the cooperation of participants who agree to provide researchers with data. Because educational researchers deal with human beings, they must consider a number of ethical concerns and responsibilities to the participants. For example, they must shelter participants from real or potential harm. They must inform participants about the nature of the planned research and address the expectations of the participants. These factors can limit and skew results all these limitations will be addressed in later sections of this book.

Application of the Scientific Method in Education

Research is the formal, systematic application of the scientific method to the study of problems; **educational research** is the formal, systematic application of the scientific method to the study

of educational problems. The goal of educational research is essentially the same as the goal of all science: to describe, explain, predict, or control phenomena—in this case, educational phenomena. As we mentioned previously, it can be quite difficult to describe, explain, predict, and control situations involving human beings, who are by far the most complex of all organisms. So many factors, known and unknown, operate in any educational environment that it can be extremely difficult to identify specific causes of behaviors or to generalize or replicate findings. The kinds of rigid controls that can be established and maintained in a biochemistry laboratory, for instance, are impossible in an educational setting. Even describing behaviors, based on observing people, has limits. Observers may be subjective in recording behaviors, and people who are observed may behave atypically just because they are being watched. Chemical reactions, on the other hand, are certainly not aware of being observed! Nevertheless, behavioral research should not be viewed as less scientific than natural science research conducted in a lab.

Despite the difficulty and complexity of applying the scientific method in educational settings, the steps of the scientific method used by educational researchers are the same as those used by researchers in other more easily controlled settings:

- 1. Selection and definition of a problem. A problem is a question of interest that can be tested or answered through the collection and analysis of data. Upon identifying a research question, researchers typically review previously published research on the same topic and use that information to hypothesize about the results. In other words, they make an educated guess about the answer to the question.
- 2. Execution of research procedures. The procedures reflect all the activities involved in collecting data related to the problem (e.g., how data are collected and from whom). To a great extent, the specific procedures are dictated by the research question and the variables involved in the study.
- **3.** Analysis of data. Data are analyzed in a way that permits the researcher to test the research hypothesis or answer the research

question. Analysis usually involves application of one or more statistical technique. For some studies, data analysis involves verbal synthesis of narrative data; these studies typically involve new insights about the phenomena in question, generate hypotheses for future research, or both.

4. Drawing and stating conclusions. The conclusions, which should advance our general knowledge of the topic in question, are based on the results of data analysis. They should be stated in terms of the original hypothesis or research question. Conclusions should indicate, for example, whether the research hypothesis was supported or not. For studies involving verbal synthesis, conclusions are much more tentative.

MyLab Education Self-Check 1.1

MyLab Education Application Exercise 1.1: Understanding the Scientific Method

DIFFERENT APPROACHES TO EDUCATIONAL RESEARCH

All educational inquiry ultimately involves a decision to study or describe something—to ask some question and seek an answer. All educational inquiry necessitates that data of some kind be collected, that the data be analyzed in some way, and that the researcher come to some conclusion or interpretation. In other words, all educational inquiry shares the same four basic actions we find in the scientific method. However, it is not accurate to say that all educational research is an application of the scientific method. Important differences exist between the types of problems researchers investigate and the questions they ask, the types of data they collect, the form of data analysis, and the conclusions that the researcher can draw meaningfully and with validity.

The Continuum of Research Philosophies

Historically, educational researchers used approaches that involved the use of the scientific method. However, over the last four decades,

researchers have adopted diverse philosophies toward their research. Now, there are certain philosophical assumptions that underpin an educational researcher's decision to conduct research. These philosophical assumptions address issues related to the nature of reality (ontology), how researchers know what they know (epistemology), and the methods used to study a particular phenomenon (methodology), with an emphasis on quantitative or qualitative methods. As Creswell¹ notes, historically, researchers compared the philosophical assumptions that underpinned qualitative and quantitative research approaches in order to establish the legitimacy of qualitative research, but given the evolution of qualitative and quantitative research over the past four decades, there is no longer any need to justify one set of philosophical assumptions over another set of assumptions.

Quantitative Research

Educational researchers have also followed welldefined, widely accepted procedures for stating research problems, carrying out the research process, analyzing the resulting data, and verifying the quality of the study and its conclusions. Often, these research procedures are based on what has come to be known as a quantitative approach to conducting and obtaining educational understandings. The quantitative framework in educational research involves the application of the scientific method to try to answer questions about education. At the end of this chapter you will find an example of quantitative research published in Child Development (a refereed journal): "Can Instructional and Emotional Support in the First-Grade Classroom Make a Difference for Children at Risk of School Failure?" (Hamre & Pianta, 2005). As this title suggests, this research investigates the ways in which children's risk of school failure may be moderated by instructional and emotional support from teachers.

Quantitative research is the collection and analysis of numerical data to describe, explain, predict, or control phenomena of interest. Part II of the text will address in detail specific quantitative research designs that satisfy the assumptions

¹ Qualitative Inquiry & Research Design: Choosing Among Five Approaches (4th ed.) by J. W. Creswell and C. N. Poth, 2018, Thousand Oaks, CA: Sage.

underpinning a quantitative approach to research. A quantitative research design entails more than just the use of numerical data. At the outset of a study, quantitative researchers state the hypotheses to be examined and specify the research procedures that will be used to carry out the study. They also maintain control over contextual factors that may interfere with the data collection and identify a sample of participants large enough to provide statistically meaningful data. Many quantitative researchers have little personal interaction with the participants they study because they frequently collect data using paper-and-pencil, noninteractive instruments. The analysis of numerical data can be complex but addressed systematically it can be manageable and Part III of the text will provide a detailed description for how to work with quantitative data.

Underlying quantitative research methods is the philosophical belief or assumption that we inhabit a relatively stable, uniform, and coherent world that we can measure, understand, and generalize about. This view, adopted from the natural sciences, implies that the world and the laws that govern it are somewhat predictable and can be understood by scientific research and examination. In this quantitative perspective, claims about the world are not considered meaningful unless they can be verified through direct observation.

Qualitative Research

Qualitative research is the collection, analysis, and interpretation of comprehensive narrative and visual (i.e., non-numerical) data to gain insights into a particular phenomenon of interest. Part II of the text will address in detail specific qualitative research designs that satisfy the underpinning assumptions of a qualitative approach to research. Qualitative research designs are based on different beliefs and purposes than quantitative research designs. For example, qualitative researchers do not necessarily accept the view of a stable, coherent, uniform world. They argue that all meaning is situated in a particular perspective or context, and because different people and groups often have different perspectives and contexts, the world has many different meanings, none of which is necessarily more valid or true than another,

Qualitative research designs tend to evolve as understanding of the research context and participants deepens (think back to the discussion of inductive reasoning). As a result, qualitative researchers often avoid stating hypotheses before data are collected, and they may examine a particular phenomenon without a guiding statement about what may or may not be true about that phenomenon or its context. However, qualitative researchers do not enter a research setting without any idea of what they intend to study. Rather, they commence their research with "foreshadowed problems." This difference is important—quantitative research usually tests a specific hypothesis; qualitative research often does not.

Additionally, in qualitative research, context is not controlled or manipulated by the researcher. The effort to understand the participants' perspectives requires researchers using qualitative methods to interact extensively and intimately with participants during the study, using time-intensive data collection methods such as interviews and observations. As a result, the number of participants tends to be small, and qualitative researchers analyze the data inductively by categorizing and organizing it into patterns that produce a descriptive, narrative synthesis.

Qualitative research differs from quantitative research in two additional ways: (1) Qualitative research often involves the simultaneous collection of a wealth of narrative and visual data over an extended period of time, and (2) as much as is possible, data collection occurs in a naturalistic setting. In quantitative studies, in contrast, research is most often conducted in researcher-controlled environments under researcher-controlled conditions, and the activities of data collection, analysis, and writing are separate, discrete activities. Because qualitative researchers strive to study people and events in their naturalistic settings, qualitative research is sometimes referred to as naturalistic research, naturalistic inquiry, or fieldoriented research.

These two characteristics of qualitative research, the simultaneous study of many aspects of a phenomenon and the attempt to study things as they exist naturally, help in part to explain the growing enthusiasm for qualitative research in education, especially in applied teacher practitioner—oriented

² Argonauts of the Western Pacific (p. 9), by B. Malinowski, 1922, London: Routledge.

research. Some researchers and educators feel that certain kinds of educational problems and questions do not lend themselves well to quantitative methods, which use principally numerical analysis and try to control variables in very complex environments. As qualitative researchers point out, findings should be derived from research conducted in real-world settings to have relevance to real-world settings.

At the end of this chapter, you will find an example of qualitative research published in *Action in Teacher Education* (a refereed journal): "Developing Teacher Epistemological Sophistication about Multicultural Curriculum: A Case Study" (Sleeter, 2009). This research investigates how teachers' thinking about curriculum develops during a teacher preparation program and how the lessons from the case study might inform teacher education pedagogy. And, of course, the use of the word *epistemological* in the title introduces you to the language of educational research!

Mixed Methods Research

Mixed methods research combines quantitative and qualitative designs by including both quantitative and qualitative data in a single study. The purpose of mixed methods research is to build on the synergy and strength that exists between quantitative and qualitative research designs to understand a phenomenon more fully than is possible using either quantitative or qualitative approaches alone. Chapter 16 will describe in detail six mixed methods research designs (convergent-parallel, explanatory, exploratory, experimental, social justice, and multistage evaluation). However, the basic differences among the designs are related to the priority given to the following areas:

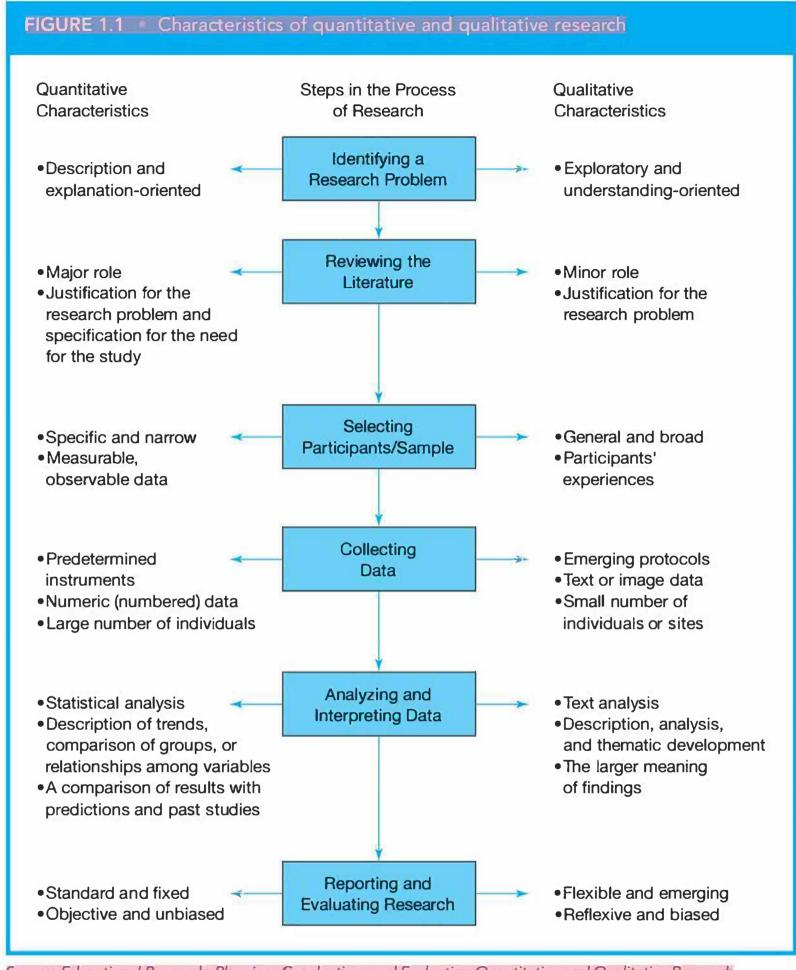
- The type of data collected (i.e., qualitative and quantitative data are of equal weight, or one type of data has greater weight than the other)
- The sequence of data collection (i.e., both types of data are collected during the same time period, or one type of data is collected in each sequential phase of the project)
- The analysis techniques (i.e., either an analysis that combines the data or one that keeps the two types of data separate)

Characteristics of Quantitative and Qualitative Research Approaches

Earlier in this chapter, we presented four general, conceptual research steps used in the scientific method. In this section, we expand the number of steps to six, which are followed by both quantitative researchers and qualitative researchers. As we discuss in subsequent chapters in Part II, however, the application of the steps differs depending on the research design. For example, the research procedures in qualitative research are often less rigid than those in quantitative research. Similarly, although both quantitative and qualitative researchers collect data, the nature of the data differs. Figure 1.1 compares the six steps of qualitative and quantitative research approaches and lists traits that characterize each approach at every step:

- 1. Identifying a research topic
- 2. Reviewing the literature
- 3. Selecting participants
- 4. Collecting data
- 5. Analyzing and interpreting data
- 6. Reporting and evaluating the research

Table 1.1 provides another snapshot of quantitative and qualitative research characteristics. Despite the differences between them, you should not consider quantitative and qualitative research approaches to be oppositional. Taken together, they represent the full range of educational research designs. The terms quantitative and qualitative are used to differentiate one approach from the other conveniently. If you see yourself as a positivist—the belief that qualities of natural phenomena must be verified by evidence before they can be considered knowledge—that does not mean you cannot use or learn from qualitative research methods. The same holds true for nonpositivist, phenomenologist qualitative researchers. Depending on the nature of the question, topic, or problem to be investigated, one of these approaches will generally be more appropriate than the other, although selecting a primary approach does not preclude borrowing from the other. In fact, both may be utilized in the same studies, as when the administration of a (quantitative) questionnaire is followed by a small number of detailed (qualitative) interviews to obtain deeper explanations for the numerical data.



Source: Educational Research: Planning, Conducting, and Evaluating Quantitative and Qualitative Research (5th ed.), (pp. 20, 464, 504, 541), by John W. Creswell, © 2015. Reprinted by permission of Pearson Education, Inc., Upper Saddle River, NJ.

MyLab Education Self-Check 1.2

MyLab Education Application Exercise 1.2:

Evaluating Research Articles: Recognizing the Characteristics of Quantitative and Qualitative Research

MyLab Education Application Exercise 1.3: Evaluating Research Articles: Identifying

Steps in the Research Process Part 1

MyLab Education Application Exercise 1.4:

Evaluating Research Articles: Identifying Steps in the Research Process Part 2